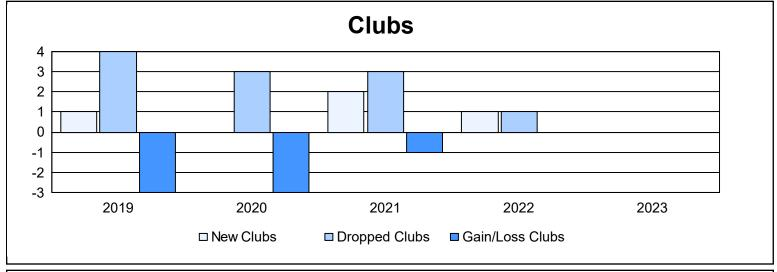
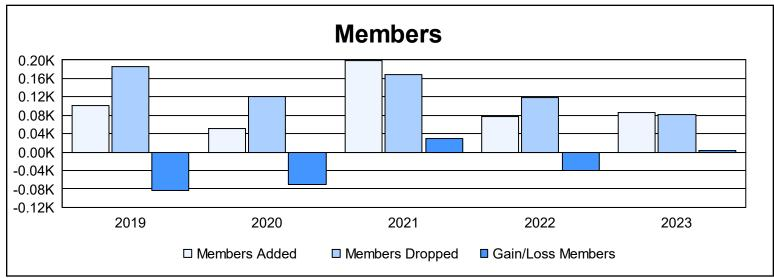
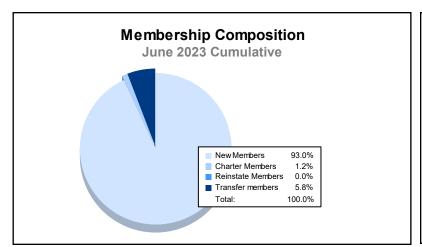
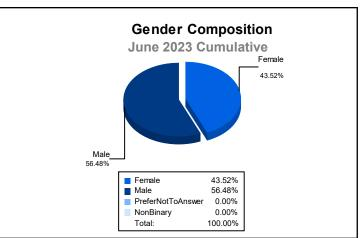
District O 5 As of June 2023 Cumulative

Year	New Clubs	Dropped Clubs	Gain/ Loss Clubs	New Members	Charter Members	Reinstate Members	Transfer Members	Total Member Added	Total Members Dropped	Gain/ Loss Members
2018-2019	1	4	-3	73	21	3	5	102	185	-83
2019-2020	0	3	-3	44	0	2	5	51	121	-70
2020-2021	2	3	-1	145	50	1	2	198	169	29
2021-2022	1	1	0	52	22	4	0	78	118	-40
2022-2023	0	0	0	80	1	0	5	86	82	4
Average	1	2	-1	79	19	2	3	103	135	-32









MBR0065 Page 2 of 2 5/10/2024 0:27:37PM